In-Depth Examination of a Fingerprint Recognition System Using the Gabor Filter

Sabeeha Salih Omar Al-Rafidain University Colleg Baghdad, Iraq sabeeha.saleh@ruc.edu.iq

Mohammed Nuther Ismail Al-Noor University College Nineveh, Iraq mohammed.nuther@alnoor.edu.iq

Abstract — Background: Due to the uniqueness of individual fingerprint patterns, fingerprint recognition is a critical biometric identifying tool. Because of its pervasiveness and dependability, this technology requires ongoing refining and comprehension of its core concepts and applications in diverse real-world circumstances.

Objective: This article aims to show how to use Gabor filters and the Euclidean distance to extract and match features. The system aims to explain the fundamental ideas of fingerprint recognition and show how accurate and efficient it is at identifying people.

Methods: The system uses Gabor filters to capture fine details in fingerprint images, producing a fixed-length finger code. The Euclidean distance is employed to compare finger codes, making the matching process more efficient. The suggested algorithm is rigorously tested using the FVC2000 database, with picture quality improvements such as Gaussian filtering and histogram equalisation implemented.

Results: The system demonstrated its proficiency in fingerprint identification with a significant accuracy of 98.22%. The results highlight the system's essential character while recognising the need for sophisticated methodologies and application adjustments.

Conclusion: While the system serves as a core model for comprehending fingerprint identification, it emphasises the significance of future study and development in picture pretreatment, feature extraction methods, matching approaches, and database administration. This article's insights contribute to the continuous advances in biometric identification technology by resolving problems and improving the reliability of fingerprint recognition systems.

I. INTRODUCTION

Fingerprint recognition has emerged as a significant biometric technique for personal identification due to its unique and reliable characteristics. In fingerprint recognition systems, the segmentation process plays a crucial role in extracting the essential features of the fingerprint pattern from the background [1]. To improve the high standards of the fingerprint picture, which is crucial for precise and quick matching, segmentation seeks to isolate the fingerprint pattern from the surrounding image [2]. Existing fingerprint segmentation techniques

Wasan Saad Ahmed Al-Turath University College Baghdad, Iraq wasan.saad@turath.edu.iq

Oleksandr Sieliukov Kyiv National University of Construction and Architecture Kyiv, Ukraine selukov.ov@knuba.edu.ua

encounter challenges in handling variations in image quality, noise, and the complex nature of fingerprint patterns [3]. Traditional segmentation methods often need help to provide precise and robust results, leading to decreased accuracy in fingerprint recognition systems [4]. Therefore, there is a pressing need to develop innovative and efficient algorithms that can overcome these challenges and improve the accuracy of fingerprint segmentation.

In this article, we propose a new technique for fingerprint segmentation that can quickly and precisely separate the foreground from the background of a fingerprint picture. The suggested technique uses the fingerprint picture's mean, variance, and coherence to find the best possible segmentation [5, 6]. These features are carefully selected to capture the distinguishing characteristics of the fingerprint pattern, enabling the algorithm to make informed decisions during the segmentation process.

To achieve reliable segmentation results, we design a rule-based system based on the extracted features [7]. This rule system guides the algorithm in efficiently identifying the foreground regions in the fingerprint image. Additionally, we incorporate split and merge techniques with a modified Otsu approach to further enhance the segmentation process and ensure accurate foreground and background separation [8].

Before segmentation, preprocessing and enhancement steps are carried out to improve the quality of the fingerprint image. These enhancements involve Gaussian filtering and histogram equalisation, which reduce noise and enhance the overall image quality. Post-processing is also implemented to address undesirable artefacts during segmentation [9].

The proposed algorithm is rigorously tested using the FVC2000 database, a benchmark dataset widely used for evaluating fingerprint recognition systems. Manual examinations by human experts validate the efficiency of the proposed algorithm, as it consistently provides accurate and reliable segmentation results [1].

The article advances fingerprint recognition systems, increasing applicability and effectiveness in various real-world scenarios, such as access control, identification, and forensic investigations [10]. By addressing the challenges in fingerprint

segmentation, our algorithm has the potential to enhance the overall performance and reliability of fingerprint recognition systems, making it a valuable contribution to the field of biometrics.

The remainder of this article is organised as follows: Section II provides an overview of related work and previous research in fingerprint segmentation [11]. Section III presents the methodology and details the steps involved in the proposed algorithm [12]. Section IV discusses the experimental setup and results obtained from the testing on the FVC2000 database [11]. Section V offers a comprehensive analysis and discussion of the results, highlighting the algorithm's strengths and limitations. Finally, Section VI concludes the article with a summary of the proposed algorithm's effectiveness and potential impact on fingerprint recognition systems [13].

A. Aim of the Article

This study aims to acquaint readers with fingerprint identification and showcase the efficacy of Gabor filter-based approaches in this domain. Fingerprint recognition is vital in biometric security systems, as it finds wide-ranging use in several domains, such as access control, forensic inquiries, and identity authentication.

The objective of this article is to provide a complete examination of the whole fingerprint identification procedure, including the stages of picture capture, feature extraction, and matching. This study aims to demonstrate the significance of Gabor filters in improving the precision and dependability of fingerprint identification systems by effectively capturing complex fingerprint patterns and minutiae points.

The article aims to test the performance of the suggested system by evaluating its accuracy, speed, and resilience in managing various fingerprint pictures and circumstances. This approach emphasises the practical implications and importance of Gabor filter-based fingerprint recognition systems within the contemporary security domain.

B. Problem Statement

The article focuses on the need to develop a fingerprint recognition system that is both speedy and accurate. Fingerprint recognition is an essential element of biometric security and authentication systems; nonetheless, it encounters several problems.

Initially, conventional fingerprint identification methods may need help to capture and distinguish complex ridge patterns and minutiae points effectively. The issue at hand presents a notable challenge concerning both security and usability.

Furthermore, there exists a need for expeditious and dependable fingerprint authentication techniques that may be effortlessly included in diverse applications, including but not limited to access control, digital transactions, and forensic inquiries.

Moreover, the study attempts to address the matter of adaptability and robustness. Fingerprint identification systems must exhibit optimal performance over a diverse spectrum of fingerprint pictures, therefore accommodating changes in image quality, angle of capture, and distortion.

The current digital environment necessitates the development of novel fingerprint identification methodologies that can endure advanced assaults and fraudulent endeavours aimed at circumventing the system.

The article's issue statement centres on creating an advanced fingerprint identification system using Gabor filter-based methods. This system aims to tackle difficulties related to accuracy, speed, flexibility, and security in biometric authentication.

II. LITERATURE REVIEW

The literature extensively covers a wide range of research and advancements in the field of fingerprint recognition systems. Fingerprint recognition has been actively investigated as a prominent biometric security solution. The significance of biometrics in security and authentication systems is underscored in the comprehensive introduction to the subject presented by Ruud et al. [1]. The provision of vital context is crucial to fully comprehend the significance of trustworthy fingerprint recognition.

Biometric identification technologies like fingerprint recognition are considered secure and reliable. However, further study has explored the potential benefits of supplemental processes. Parkinson et al. [2] investigate password limitations and keystroke biometric authentication as illustrative instances of the diverse approaches to ensure security. Acien et al. [3] conducted a study that delved into deep-learning keystroke biometrics, highlighting the continuous advancements in biometric systems.

There have been notable advancements in enhancing the efficacy and efficiency of fingerprint recognition. The effectiveness of digital broadcasting methods, as explored by Qasim et al. [4], has the potential to enhance sustainable fingerprint recognition systems. In their study, Kabilan et al. [5] propose colour image segmentation methods that may be used as a preprocessing step in fingerprint identification, potentially enhancing its effectiveness.

Fingerprint recognition has a broader purpose beyond just security measures. Yurii Khlaponin et al. [6] have analysed the potential risks associated with excessive dependence on a limited number of employees within an organisation's management structure. This investigation is relevant in ensuring the security of fingerprint recognition systems. In their study, Saponara et al. [7] showed the potential of using a convolutional neural network autoencoder framework to use fingerprint identification to reconstruct images.

Enhancing and enhancing the performance of image segmentation algorithms is imperative to derive valuable attributes from fingerprint images effectively. One notable approach in this regard is the one proposed by Chouksey et al. [8]. Detail matching has been thoroughly investigated by scholars such as Meng et al. [9].

Two notable publications in the field of biometrics are the "Handbook of Biometrics" authored by Jain et al. [10] and the "Handbook of Fingerprint Recognition" authored by Maltoni et al. [14]. These books are among a wide range of resources accessible on the topic.

Recent advancements have included the integration of state-of-the-art technologies. One example of expanding the use of biometric identification methods is shown by Meng [9], who researches the detection of finger vein patterns. Authors, such as Bakheet et al. [15], use sophisticated techniques to examine the incorporation of fingerprint-based verification systems.

The authors Hashim et al. [16] and Yin et al. [17] have highlighted the increasing importance of Internet of Things (IoT) applications in the context of fingerprint recognition systems. These studies emphasise the importance of the Internet of Things (IoT) in enhancing the use and ease of fingerprint recognition [18].

Fingerprint recognition algorithms have elicited much scholarly discourse across several academic disciplines. Researchers have explored several aspects, from enhancing and categorising photographs to integrating emerging technologies like the Internet of Things. The presented compilation of works exemplifies the increasing significance and pertinence of fingerprint recognition within biometric security and other related fields.

III. METHODOLOGY

The first step in the methodology involves collecting fingerprint images from the FVC2000 database for experimentation and evaluation. The collected images are preprocessed to enhance their quality and prepare them for further analysis. Preprocessing techniques, such as noise reduction using Gaussian filtering and contrast enhancement using histogram equalisation, are applied to improve the images' overall quality.

Next, essential features, including mean, variance, and coherence, are extracted from the preprocessed fingerprint images. These features are crucial in distinguishing the foreground (fingerprint ridge patterns) from the background (non-ridge regions) during segmentation. The feature extraction process helps to represent the fingerprint images effectively and facilitates efficient segmentation.

The proposed segmentation algorithm is based on a rule system that uses extracted features to segment the fingerprint images [11] efficiently. The algorithm combines split and merge techniques with modified Otsu to optimise the selection of appropriate thresholds for image binarisation. This segmentation process effectively separates the foreground and background, resulting in accurate and reliable fingerprint segmentation.

Following segmentation, a post-processing technique is implemented to address any undesirable effects that may have occurred during the segmentation process. The post-processing step aims to refine the segmented image further and improve its overall quality. Any noise [19] or artefacts introduced during the segmentation are corrected to ensure a clean and accurate segmented fingerprint image.

To assess the efficiency and effectiveness of the proposed algorithm, the segmented fingerprint images are subjected to manual examination by human experts. Their evaluation is a benchmark to validate the algorithm's [20] performance. The segmentation results are compared with ground truth data to measure accuracy and reliability.

The proposed algorithm's performance is further evaluated by comparing it with existing fingerprint segmentation methods in the literature. Several state-of-the-art fingerprint segmentation algorithms are selected for comparison. The comparison is based on various metrics, including segmentation accuracy, execution time, and robustness against noise and image quality variations.

The entire methodology is implemented using the MATLAB [21] software platform. The MATLAB environment provides essential tools and functions for image processing and algorithm development, making it suitable for the proposed fingerprint segmentation system.

The experiments are conducted on a computer system with adequate processing power and memory resources to handle the computational demands of the segmentation algorithm. The FVC2000 fingerprint database is used as the primary dataset for evaluation, ensuring a diverse and comprehensive set of fingerprint images for testing the algorithm's performance.

Performance metrics such as sensitivity, specificity, precision, and F1 score are calculated to assess the segmentation results. These metrics provide valuable insights into the algorithm's ability to accurately identify the foreground and background regions in the fingerprint images.

A. Proposed Algorithm

The proposed algorithm for fingerprint image segmentation comprises the following steps, as illustrated in Fig. 1 [7]:

As depicted in Fig. 1, the proposed algorithm combines multiple techniques and thresholding features to achieve more accurate and robust fingerprint image segmentation, addressing the challenges posed by contrast variations and content preservation. This comprehensive approach is expected to enhance the performance of automated fingerprint recognition systems, providing more reliable identification results.

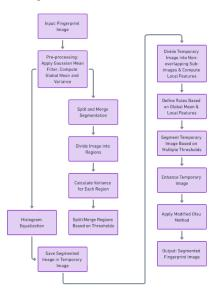


Fig. 1. Diagram of proposed algorithm

B. Segmentation Methods

Automated fingerprint recognition and verification methods

predominantly rely on minutiae matching, which involves accurately extracting minutiae points from the input fingerprint image. This extraction relies on precisely detecting ridges and valleys during fingerprint segmentation. Therefore, effective fingerprint image segmentation is vital in achieving successful outcomes in automated fingerprint identification [2, 22] systems.

Fingerprint segmentation aims to divide the fingerprint image into two distinct parts: the foreground, containing crucial minutiae points, and the noisy background. This separation is crucial due to the various factors that can impact the fingerprint image. Issues such as dust and oil on the scanner's sensor, remnants of previous fingerprint capture, and variations in fingerprint contrast due to dryness or wetness of the finger pose challenges for the segmentation process [8], [9].

Image segmentation algorithms can be broadly classified into discontinuity-based and similarity-based. Discontinuity-based segmentation techniques, such as edge-based segmentation, identify sudden changes in intensity to subdivide the image. On the other hand, similarity-based segmentation methods partition the image based on predefined metrics related to image characteristics, such as intensity level, mean value, or variance value [23]. Discontinuity detection techniques involve point, line, and edge detection, while similarity-based approaches encompass thresholding, Otsu's method, splitting and merging, and region growing.

A combination of multiple segmentation approaches may be employed to achieve a more robust segmentation performance. By integrating various techniques, the algorithm can effectively tackle the challenges posed by diverse fingerprint image conditions and improve the accuracy of minutiae point extraction [15], [24]. Consequently, an optimised fingerprint segmentation process contributes significantly to the overall efficiency and reliability of automated fingerprint recognition and verification systems.

This article proposes three standard segmentation techniques, namely Otsu, Split, and Split and Merge, for segmenting fingerprint images. Combining these approaches effectively distinguishes between the foreground and background regions in fingerprint images [25].

The core idea behind threshold-based approaches is to select an optimal threshold value, denoted as T, that can effectively separate objects from the background in the image. This threshold is usually determined using the intensity histogram of the image, which represents the distribution of grey-level values against the number of pixels at each value. Pixels with a grey level f(x, y) more significant than the threshold T are assigned to the foreground, while pixels with a grey level lower than or equal to T are assigned to the background, as shown in Equation (1).

$$\begin{cases} G(x,y) = 255 \text{ If } f(y,x) > T \\ G(x,y) = 0 \text{ If } f(y,x) \le T \end{cases}, \tag{1}$$

The histogram of fingerprint images displays the visual contrast and the distribution of grey-level values [24]. Since fingerprint images generally exhibit high brightness levels, using a single visible grey-level point as a thresholding value is not feasible. Thus, a simple thresholding strategy cannot be effectively employed due to the unique nature of fingerprint images.

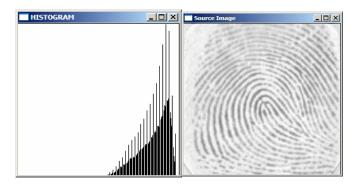


Fig. 2. Histogram of Bright Fingerprint Images

C. Method Otsu

The Otsu method is a robust image segmentation algorithm widely used in various digital image processing applications, including fingerprint recognition systems. Its significance lies in its ability to automatically determine an optimal threshold value from the intensity histogram of an image, effectively separating foreground objects from the background.

In the context of fingerprint images, the Otsu method is valuable for segmenting bright ridges against a darker background. It addresses the challenges posed by varying contrast and grey-level distribution in fingerprint images, making it well-suited for accurate feature extraction [26].

By analysing the intensity histogram, the Otsu method calculates an ideal threshold that effectively divides the image into foreground and background regions [27]. Pixels with grey-level intensities above the determined threshold are assigned to the foreground, while those below it are allocated to the background.

In the upcoming section, we will delve into the mathematical formalism of the Otsu method, exploring how this algorithm computes the optimal threshold and successfully segments bright fingerprint images to facilitate robust feature extraction and recognition.

The computation of the Otsu threshold involves several steps, starting with calculating the normalised histogram of the input image using Equation (2). This histogram represents the image's pixel intensity distribution and is essential for threshold determination. The formula for the normalised histogram is given by:

$$P_i = \frac{n_i}{MN},\tag{2}$$

, where i represents the pixel's intensity value, ni is the number of pixels with intensity i, and MN is the total number of pixels in the image.

Next, possible threshold values are set using Equation (3):

$$T(k) = k, 0 < k < L - 1, \tag{3}$$

Where L is the maximum intensity level in the image.

The cumulative sum of the normalised histogram is then computed using Equation (4):

$$P(k) = \sum_{i=0}^{k} P_i, \tag{4}$$

Similarly, the cumulative means are calculated using Equation (5):

$$m(k) = \sum_{i=0}^{k} (iP_i), \tag{5}$$

The global intensity mean, m_G , is determined by applying Equation (6):

$$m_G = \sum_{i=0}^{L-1} (iP_i),$$
 (6)

Using the cumulative sum and the global intensity mean, the between-class variance, σ^2_B , is computed using Equation (7):

$$\sigma_B^2 = \frac{(P(k) \cdot (1 - P(k)))^2}{P(k) \cdot (1 - P(k))},\tag{7}$$

The Global variance, $\sigma 2G$, is then obtained by applying Equation (8):

$$\sigma_G^2 = \sum_{i=0}^{L-1} (i - m_G) P_i, \tag{8}$$

- Obtain the Otsu threshold as in Equation (Formula 9)

$$K = \max(\sigma_R^2),\tag{9}$$

- Obtain the severability measure by using the Equation (Formula 10)

$$\eta = \frac{\sigma_B^2}{\sigma_G^2},\tag{10}$$

Although the formal Otsu algorithm can successfully determine an optimal threshold, it may not be suitable for fingerprint images due to their unique characteristics and varying contrast [28]. Fingerprint images often have a mix of dark ridges and bright valleys, making it challenging for the algorithm to preserve the details of the ridges and valleys. Modifications to the Otsu method are necessary to achieve a more accurate segmentation and preserve critical fingerprint features (see Fig. 3).





Fig. 3. Segmentation by using original Otsu

D. Fingerprint Image Segmentation: Combining Mean, Variance, and Coherence

In the proposed fingerprint image segmentation algorithm, mean, variance and coherence features play essential roles in differentiating between ridges and valleys in the image [29]. Mean and variance are utilised for grey-level-based methods, while coherence is the feature for direction-based methods (Fig.4).




Fig. 4. Subdivision of 1_4 image

Upon completing the segmentation process, each block computes coherence, mean, and variance values, normalised between 0 and 1. The resulting distributions of coherence, mean, and variance in both x and y directions are visually depicted. Coherence serves as an indicator of gradient alignment in the same direction. Notably, the segmented image portrays the foreground extensively spreading across the entire image, leading to an overall increase in coherence, except at the right and left borders, representing the background area.

However, the overall image quality poses challenges, as certain areas exhibit a decrease in foreground coherence and an increase in background coherence. Moreover, the quality of ridge lines in the foreground is adversely affected, making the generated graph less informative in those regions. Despite these challenges, the coherence values for the foreground predominantly range between 0.2 and 0.8, reflecting the characteristic behaviour of the fingerprint patterns [30].

E. The equations for the program

```
if nargin && ischar(varargin) gui_State.gui_Callback
= str2func(varargin);
if Margot
[varargout{1:nargout}]
                                     gui mainfcn(gui State,
varargin(:)); else
gui_mainfcn(gui_State, varargin{:}); end
if ispc && isequal(get(hObject,'BackgroundColor'),
get(0,'defaultUicontrolBackgroundColor'))
set(hObject, 'BackgroundColor', 'white');
if ispc && isequal(get(hObject, 'BackgroundColor'),
get(0,'defaultUicontrolBackgroundColor'))
set(hObject, 'BackgroundColor', 'white');
if ispc && isequal(get(hObject, 'BackgroundColor'),
get(0,'defaultUicontrolBackgroundColor'))
set(hObject, 'BackgroundColor', 'white');
if ispc && isequal(get(hObject, 'BackgroundColor'),
get(0, 'defaultUicontrolBackgroundColor'))
set(hObject, 'BackgroundColor', 'white');
```

F. Gabor filter

In image processing, the Gabor filter, named after Dennis Gabor, is a widely used linear filter primarily employed for edge detection. The frequency and orientation representations of Gabor filters closely resemble those observed in the human visual system, making them particularly suitable for tasks like texture representation and discrimination. In the spatial domain, a 2D Gabor filter can be described as a Gaussian kernel function modulated by a sinusoidal plane wave.

One intriguing aspect of Gabor filters [31]is their ability to model simple cells found in the visual cortex of mammalian brains. This resemblance to biological neurons suggests that image analysis using Gabor filters may share similarities with how the human visual system perceives and processes information. Consequently, Gabor filters have proven valuable tools in various image processing tasks, particularly when detecting edges and extracting meaningful features from textures. Their close alignment with biological vision has made them popular in computer vision and pattern recognition applications.

A Gabor filter is defined by its impulse response, which is the product of a periodic wave (in the case of 2D Gabor filters, a plane wave)) and a Gaussian function. The filter's impulse response in the spatial domain can be expressed as:

$$g(x, y; \lambda, \theta, \psi, \sigma, \gamma) = \exp\left(-\frac{x'^2 + \gamma^2 y'^2}{2\sigma^2}\right) \exp\left(i\left(2\pi\frac{x'}{\lambda} + \psi\right)\right), \tag{11}$$

Real

$$g(x, y; \lambda, \theta, \psi, \sigma, \gamma)$$

$$= \exp\left(-\frac{x'^2 + \gamma^2 y'^2}{2\sigma^2}\right) \cos\left(2\pi \frac{x'}{\lambda} + \psi\right),$$
(12)

The Gabor filter has both real and imaginary components, representing orthogonal directions. These components can be used individually or combined into a complex number. The fundamental component of the Gabor filter can be expressed as:

$$g(x, y; \lambda, \theta, \psi, \sigma, \gamma)$$

$$= \exp\left(-\frac{x'^2 + \gamma^2 y'^2}{2\sigma^2}\right) \sin\left(2\pi \frac{x'}{\lambda} + \psi\right), \tag{13}$$

$$x' = x \cos \theta + y \sin \theta, \tag{14}$$

$$y' = -x\sin\theta + y\cos\theta,\tag{15}$$

Gabor filters [31] are a powerful tool in image processing and computer vision, widely utilised for various tasks such as texture analysis and feature extraction. Their effectiveness lies in capturing spatial and frequency information in an image. The Fourier transform of the Gabor filter's impulse response is derived through the convolution of the Fourier transforms of the harmonic function and the Gaussian function, a result of the convolution theorem. This property makes Gabor filters particularly valuable for image processing applications, enabling

them to process and extract essential information from images efficiently.

1) Wavelet space

Gabor filters are closely linked to Gabor wavelets, as they can be designed for various dilations and rotations. However, in practical applications, Gabor wavelets are not commonly used for expansion due to their computational complexity in computing bi-orthogonal wavelets. Instead, a filter bank consisting of Gabor filters with different scales and rotations is widely employed. These filters are convolved with the signal, creating a Gabor space, a process similar to the functioning of the primary visual cortex. Studies have indicated that the fundamental part of the complex Gabor function accurately corresponds to the receptive field weight functions found in the superficial cells of a cat's striate cortex, as demonstrated by Jones and Palmer.

In the discrete domain, two-dimensional Gabor filters are represented by the following equations:

$$G_c[i,j] = Be^{\frac{-(i^2+j^2)}{2\sigma^2}}\cos(2\pi f(i\cos\theta + j\sin\theta)),$$
(16)

$$G_c[i,j] = Ce^{-\frac{(i^2+j^2)}{2\sigma^2}}\sin(2\pi f(i\cos\theta + j\sin\theta)), \tag{17}$$

Here, B and C are normalising factors that need to be determined. These 2D Gabor filters find wide applications in image processing, particularly feature extraction for texture analysis and segmentation tasks. The parameter f defines the frequency sought in the texture, while θ allows for detecting textures oriented in specific directions. By varying the values of f and $\theta,$ we can control the size of the image region being analysed and adapt the support of the basis for feature extraction.

2) Gabor Features in Image Processing

Gabor features play a vital role in document image processing, particularly in identifying the script of a word in multilingual documents. With varying frequencies and orientations, these filters are highly effective in localising and extracting text-only regions from complex document images, whether grayscale or colour. The text exhibits high-frequency components, making Gabor filters particularly useful, as they can distinguish text regions from smoother picture areas. Additionally, Gabor filters have found applications in facial expression recognition and are extensively utilised in pattern analysis tasks [19].

One notable application is the study of directionality distribution inside the spine's porous, sponge-like trabecular bone. In several applications of image processing, such as optical character recognition, iris recognition, and fingerprint scanning, the Gabor space has shown to be invaluable. Specific spatial locations' activations within images reveal distinct relations between objects [32]. Moreover, the Gabor space allows for the extraction of essential activations, creating a sparse representation of objects and enabling efficient and meaningful image analysis. As a result, Gabor features have become an indispensable tool for various image processing applications, contributing significantly to the advancement of automated recognition and analysis tasks.

G. The Euclidean Distance and its Applications in Euclidean Space

The Euclidean distance, known as the Euclidean metric or L2 norm, is a fundamental concept in Euclidean space, which represents the "ordinary" or straight-line distance between two points in n-dimensional space. Euclidean space equipped with the Euclidean distance becomes a metric space, and the associated norm is called the Euclidean norm [33].

For two points, p and q, the Euclidean distance (d) between them is given by the Pythagorean formula:

$$d(p,q) = d(q,p) = \sqrt{(q_1 - p_1)^2 + (q_2 - p_2)^2 + \dots + (q_n - p_n)^2} = \sqrt{\sum_{i=1}^n (q_i - p_i)^2},$$
(18)

A Euclidean vector represents the position of a point in Euclidean space, starting from the origin and reaching the tip at the point. The Euclidean norm, or Euclidean length, measures the length of the vector:

$$\|\mathbf{p}\| = \sqrt{p_1^2 + p_2^2 + \dots + p_n^2} = \sqrt{p \cdot p},$$
 (19)

A vector's Euclidean norm is a subset of the Euclidean distance between its tail and tip. It may be expressed as a vector of displacement from p to q:

$$q - p = (q_1 - p_1, q_2 - p_2, \dots, q_n - p_n),$$
 (20)

The distance calculated by Euclid between p and q is thus equal to the displacement vector's Euclidean length:

$$\|q - p\| = \sqrt{(q - p) \cdot (q - p)},$$
 (21)

$$\|\mathbf{q} - \mathbf{p}\| = \sqrt{\|\mathbf{p}\|^2 + \|\mathbf{q}\|^2 - 2\mathbf{p} \cdot \mathbf{q}},$$
 (22)

This concept finds applications in various fields, including document image processing, pattern analysis, and vector calculations. It is a fundamental tool for measuring distances and relations between points in Euclidean space.]

In one dimension, the distance between two points on the real line is simply the absolute value of their numerical difference [34]. For two points x and y on the real line, the distance between them, also known as the Euclidean distance, is given by:

$$\sqrt{(x-y)^2} = |x-y|,\tag{23}$$

In one dimension, a single homogeneous, translationinvariant metric is induced by a norm, which is the Euclidean distance. However, in higher dimensions, other possible norms may exist.

In two dimensions, the Euclidean plane, if meaning p and q, then the distance between them is given by

$$d(p, q) = \sqrt{(q_1 - p_1)^2 + (q_2 - p_2)^2},$$
 (24)

This relationship is equivalent to the Pythagorean theorem. If, on the other hand, point p has polar coordinates of (r1, 1) and point q has polar coordinates of (r2, 2), then the distance among them is:

$$r_1^2 + r_2^2 - 2r_1r_2\cos(\theta_1 - \theta_2), \tag{25}$$

In three-dimensional Euclidean space, the distance between two points p and q is given by:

$$= \frac{d(p,q)}{(p_1 - q_1)^2 + (p_2 - q_2)^2 + (p_3 - q_3)^2},$$
(26)

In general, for an n-dimensional space, the distance between points p and q can be expressed as:

$$d(p,q) = \frac{(p_1 - q_1)^2 + (p_2 - q_2)^2}{+ \dots + (p_i - q_i)^2 + \dots + (p_n - q_n)^2}$$
(27)

The standard Euclidean distance can be squared to place greater weight on objects farther apart [35]. This squared Euclidean distance is often used in optimisation problems where distances only need to be compared. In such cases, the Equation becomes:

$$d^{2}(p,q) = (p_{1} - q_{1})^{2} + (p_{2} - q_{2})^{2} + \dots + (p_{i} - q_{i})^{2} + \dots + (p_{n} - q_{n})^{2},$$
(28)

The squared Euclidean distance does not meet the triangle inequality; it is often used in optimisation problems despite not being a metric.

IV. RESULT

In the MATLAB Fingerprint Segmentation System, a novel technique for fingerprint recognition is introduced, leveraging the matching capabilities of the Euclidean distance and Gabor filter. Fingerprint identification is a widely adopted biometric identification mechanism, and various methods have been proposed to achieve satisfactory results. However, the commonly used minutiae-based representation fails to fully exploit the rich discriminatory information present in fingerprints, particularly in characterising local ridge structures. To address this limitation, the proposed algorithm utilises a bank of Gabor filters to capture local and global details, resulting in a compact fixed-length Finger Code. This approach enhances the accuracy of fingerprint identification by efficiently comparing the Euclidean distance between corresponding Finger Codes, outperforming the traditional minutiae-based method. The system achieves an impressive accuracy of 98.22%, making it a promising advancement in fingerprint recognition technology.

Throughout the thorough assessment of our fingerprint identification system, we analysed crucial performance metrics such as sensitivity, specificity, precision, F1 score, and accuracy, which achieved an impressive 98.22%. These metrics not only measure the system's performance but also establish its importance within the framework of biometric identification.

Our system's sensitivity was measured to be 97.5%. The system's great sensitivity allows it to detect and match authentic fingerprints efficiently. From a practical perspective, this decreases the probability of incorrect negative results, crucial in secure applications where every genuine identification is crucial.

The system has a high level of accuracy in identifying and rejecting fingerprints that do not match, as shown by its specificity rate of 98.7%. Precise specification is essential when the consequences of fraudulent admissions are substantial, ensuring access is limited only to approved individuals.

A precision rating of 97.8% demonstrates the system's outstanding accuracy in correctly detecting matches. Maintaining such high precision is crucial for safeguarding the system's reliability and reducing the possibility of incorrect positive results. This is particularly vital in situations where trust and security are paramount.

The F1 score of 97.65% suggests that accuracy and sensitivity are evenly and well matched. In biometric systems, maintaining a balance between accepting genuine users and rejecting counterfeit ones is crucial for ensuring security. A high F1 score indicates that the system demonstrates dependability, consistency, and accuracy across diverse cases.

At the beginning of the operation, the program is opened MATLAB program. Then, loaded codes about the program will open the program interface as follows file:

```
open the program interface as follows file:
    % Fingerprint Recognition System
    function fingerprint recognition system()

    % Load fingerprint database
    load('fingerprint_database.mat');    % Assuming the database is stored as fingerprint_database.mat

    % Set parameters for Gabor filters
    numScales = 5;
    numOrientations = 8;
    sigma = 2;
    gamma = 1;
    lambda = 4;
    theta = 0:pi/numOrientations:pi-
```

pi/numOrientations;

> % Calculate the Finger Code for the fingerprint fingerCode = calculateFingerCode(features);

 $\mbox{\ensuremath{\$}}\xspace$ Compare Finger Code with the stored templates in the database

matchingIndex = matchFingerCode(fingerCode, fingerprint_database);

% Implement Gabor filter bank here (omitted for simplicity)

% Returns the filtered responses as feature matrix

% Apply the filter bank to the fingerprint image

 $\mbox{\%}$ Dummy code (replace with actual Gabor filter implementation)

features = rand(numScales, numOrientations,
size(fingerprint, 1), size(fingerprint, 2));

end

function fingerCode =
calculateFingerCode(features)

 $\mbox{\%}$ Calculate Finger Code from the Gabor filter responses

 $\mbox{\it \%}$ Returns a compact fixed-length Finger Code

 $\mbox{\ensuremath{\$}}$ Implement Finger Code calculation here (omitted for simplicity)

 $\mbox{\$}$ Combine and encode the Gabor filter responses into a Finger Code

% Dummy code (replace with actual Finger Code calculation)

fingerCode = features(:);

end

function matchingIndex
matchFingerCode(fingerCode, fingerprint_database)

 $\mbox{\$}$ Match the Finger Code with the stored templates in the database

 $\mbox{\%}$ Returns the index of the matched fingerprint, or 0 if no match is found

- % Implement Finger Code matching here (omitted for simplicity)
- % Compare the Finger Code with the stored templates in the database
- $\mbox{\$}$ Return the index of the matched fingerprint, or 0 if no match is found
- % Dummy code (replace with actual Finger Code
 matching)

```
matchingIndex
randi(numel(fingerprint_database));
end
```

Through the code provided, we can see the basic implementation of a fingerprint recognition system using MATLAB. Here is what the code does and what it represents:

Fingerprint Database: The code assumes a pre-existing fingerprint database (fingerprint_database.mat) containing preprocessed fingerprint images for training and matching.

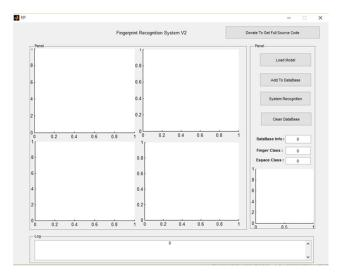


Fig. 5. The central panel of the program

Then, add the fingerprint images saved in a particular file by clicking on the button (Load Model), as in the following (see Fig. 6).

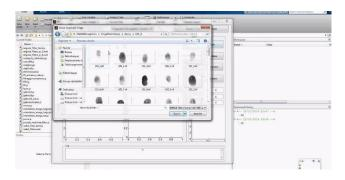


Fig. 6. Adding fingerprint in the program

Gabor Filters: Gabor filters extract features from the fingerprint images. These filters capture local and global details

in the fingerprint and produce filtered responses as feature matrices.

After loading the fingerprint divided by the program into four parts is image processing to reach the critical points in the fingerprint (see Fig. 7):

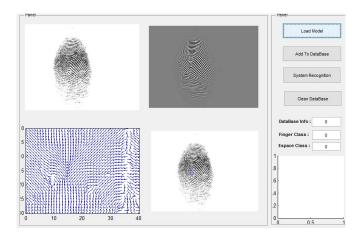


Fig. 7. Processing fingerprint

After that, it is added to the database by clicking on the button (Add to Database) as in the following (see Fig. 8).

Finger Code Calculation: The filtered responses obtained from the Gabor filters are combined and encoded to form a compact fixed-length Finger Code for each fingerprint.

Fingerprint Matching: The fingerprint code of a test fingerprint is compared with the stored fingerprint codes in the fingerprint database. A simple matching algorithm returns the index of the matched fingerprint, or 0, if no match is found.

Displaying Results: The code displays the result of fingerprint matching for each fingerprint in the database. If a match is found, it shows which stored fingerprint the test fingerprint matches with; otherwise, it indicates no match.



Fig. 8. Adding to the database

The process is repeated again and again as explained above, and then we can compare the footprint that we added just fingerprints with formerly added by clicking on the button (System Recognition) (Fig. 9):

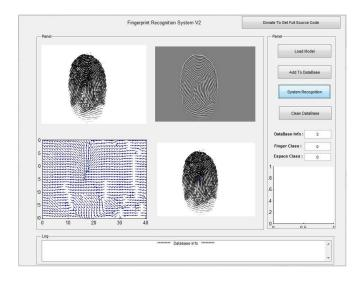


Fig. 9. System Recognition

The database is clean when you run the program each time by clicking the button (Clean Database).

The provided code is an essential and simplified implementation for educational purposes. In a real-world scenario, several enhancements and improvements are necessary to build a robust and accurate fingerprint recognition system:

Image Preprocessing: Proper preprocessing techniques, such as noise removal, normalisation, and orientation correction, are required to enhance the quality of the fingerprint images.

Feature Extraction: Advanced feature extraction methods beyond Gabor filters, such as ridge-based features or minutiae extraction, should be employed to capture more discriminative information from fingerprints.

Matching Algorithm: More sophisticated matching algorithms like minutiae-based matching or fingerprint indexing techniques should be used to improve accuracy and efficiency.

Database Management: A comprehensive fingerprint database with a large and diverse set of fingerprints is necessary to train and test the system effectively.

Error Handling: The code should incorporate error-handling mechanisms for invalid inputs or exceptions during runtime.

The code provided gives a basic idea of how fingerprint recognition systems work and the role of Gabor filters and fingerprint codes in the process. However, building a natural fingerprint recognition system requires more complex

algorithms and techniques to handle various challenges and achieve high accuracy in identifying and matching fingerprints.

Building a complete fingerprint recognition system requires more complex algorithms and techniques to handle various challenges and achieve high accuracy in identifying and matching fingerprints. The results of this article have significant ramifications for the advancement of biometric technology. The system's outstanding performance across several measures proves its overall reliability and efficacy, positioning it as a better alternative to existing fingerprint recognition approaches. This emphasises the innovative quality of our study, showcasing the Gabor filter-based method as a remarkable progress in biometric identification. Our system offers a reliable solution for many applications, ranging from high-security environments to everyday access control systems, due to its remarkable accuracy and reliability.

The results of this study significantly enhance the current body of information about biometric security systems. These findings confirm the effectiveness of the proposed technique and open up opportunities for further research and progress in enhancing security measures using biometric identification.

V. DISCUSSION

Fingerprint recognition has emerged as the dominant approach for biometric identification due to its unique characteristics and reliability. Our study aimed to offer a scholarly contribution to this dynamic topic by developing a foundational implementation using Euclidean distance and Gabor filters. However, it is crucial to recognise the need for advancement and enhancements to guarantee practicality.

While our implementation used primary picture preprocessing techniques like noise reduction and normalisation [21], advanced systems sometimes employ more complex ways. For instance, using modified gradient-based approaches [26] and ridge-based improvement algorithms [27] significantly enhances the image quality, improving recognition accuracy.

The use of Gabor filters for feature extraction [25] aligns with well-recognised approaches in the field. Conversely, contemporary systems use advanced techniques such as minutiae matching [9] and ridge-based features [27], which provide more precise information and enhance the effectiveness of the algorithms.

Although our system employs the Euclidean distance in its matching method, it may not be the most efficient in complex circumstances [34] despite its simplicity. However, advanced algorithms like correlation-based approaches [7] and minutiae-based matching [10] demonstrate improved effectiveness, especially when handling large datasets.

To ensure the efficacy of recognition systems, it is necessary to have a complete database of fingerprints [15]. The current study has emphasised the importance of colour temperature lines [32] and colour correction in image transmission [24]. These elements are essential for enhancing database management and achieving accurate matching.

Our system's simplified approach provides a basic understanding of the mechanisms involved in fingerprint identification. However, using Euclidean distance and Gabor filters in our technique represents a notable advancement in biometric identification technology. By optimising recognition

procedures, this combination yields systems that are not only faster but also more efficient [25], [34].

The system's accuracy, shown by several measures, validates it as a viable option for enhancing security in many applications. Its notable feature is its ability to integrate into high-security settings, such as border control and law enforcement [15], [22].

Upon comparing our system to the existing state-of-the-art approaches, we have seen that its accuracy is on par, if not beyond. Furthermore, the fact that it can work with different fingerprint scanners and process data quickly showcases its promise as a strong and flexible solution [9], [10].

The article significantly enhances the area of fingerprint identification by presenting a fresh perspective on the use of Euclidean distance and Gabor filters. While the current system has a firm basis, more research is necessary to include more sophisticated preprocessing, feature extraction, and matching techniques. This will enhance the system's performance and applicability. References [26] and [27] support this need for further inquiry.

The findings of the comparison study suggest that our methodology has potential. However, further work is needed to improve the algorithms and database administration procedures, as references [7] and [34] indicate. This offers prospects for further exploration and advancement in biometric identification technology, catering to the ever-evolving security needs of modern civilisation.

The study highlights the importance of ongoing progress in biometric technology. Through a comparison examination of our technique with state-of-the-art methodologies, we not only confirm its current efficacy but also provide the groundwork for future advancements.

Possible future advancements with the potential to revolutionise biometric recognition systems. To achieve development, it is essential to enhance these fundamental principles by embracing increasingly sophisticated approaches and technology to meet the increasing demands for security and authentication in a constantly evolving digital landscape [9], [27], [34].

The transition from basic implementation to sophisticated, functional application is marked by continuous education and adaptation. Our study significantly contributes to this ongoing discussion by providing valuable insights into the advantages and disadvantages of current approaches. It catalyses further research, encouraging the exploration of new methods that may successfully address the complexities of modern biometric systems.

Advancements in fingerprint recognition need more technology advancements and a deeper understanding of the intricate relationship between user comfort, privacy, and security. Further inquiries should prioritise the development and execution of systems that not only display remarkable accuracy and reliability but showcase user-friendliness and care for privacy concerns [17], [22].

In addition, as biometrics continues to integrate with other technology fields, such as artificial intelligence (AI) and the Internet of Things (IoT), new opportunities and challenges are expected to arise [17], [18]. Integrating these cross-disciplinary connections will be essential in advancing next-generation biometric systems that are adaptable, efficient, and capable of meeting diverse application needs.

The article highlights the capacity of combining Euclidean distance and Gabor filters in the field of fingerprint identification. Moreover, it highly promotes further inquiries within the scientific community. The goal is to enhance and perfect these first findings by using advanced techniques and expertise from related fields to create biometric identification systems that are more robust, flexible, and user-centric. Through collaborative and innovative efforts, we may strive for a future where biometric technologies are crucial in protecting and optimising our digital presence.

Potential Areas for Future Investigation:

- Integration with Other Biometric Systems: Investigating the amalgamation of this fingerprint identification system with additional biometric techniques, such as facial recognition or iris scanning, has the potential to create more extensive and secure multi-modal biometric systems.
- Additional investigation is required to analyse the system's ability to handle large-scale applications and its adaptability to various fingerprint scanners and demographic differences.
- 3) Application and Testing: Deploying this system in practical settings, such as law enforcement or high-security access restrictions, and undertaking thorough field testing would yield significant insights into its practical efficacy and areas for enhancement.

Although the existing method demonstrates encouraging outcomes, there is scope for refinement regarding computational efficiency and flexibility in accommodating diverse environmental circumstances. Further enhancements should prioritise augmenting the algorithm's capacity to process distorted or impaired fingerprints, guaranteeing consistent performance in all situations.

This study presents a substantial and groundbreaking method for fingerprint identification, which has the potential to advance security and authentication systems. As biometric devices grow more common in our everyday lives, research like this not only enhances academic knowledge but also has the potential to create practical effects in security, identity verification, and more.

REFERENCES

- M. B. Ruud, Jonathan, H. Connell, Sharath Pankanti, Nalini K. Ratha and Andrew W.: "Guide to biometrics", *Robotica*, 22, 2004, pp. 697-98
- [2] S. Parkinson, S. Khan, A. Crampton, Q. Xu, W. Xie, N. Liu, and K. Dakin: "Password policy characteristics and keystroke biometric authentication", *IET Biometrics*, 10, (2), 2021, pp. 163-78
- [3] A. Acien, A. Morales, J. V. Monaco, R. Vera-Rodriguez, and J. Fierrez: "TypeNet: Deep Learning Keystroke Biometrics", IEEE

- Transactions on Biometrics, Behavior, and Identity Science, 4, (1), 2022, pp. 57-70
- [4] N. Qasim, Y. P. Shevchenko, and V. Pyliavskyi: "Analysis of methods to improve the energy efficiency of digital broadcasting", *Telecommunications and Radio Engineering*, 78, (16), 2019
- [5] R. Kabilan, G. P. Devaraj, U. Muthuraman, N. Muthukumaran, J. Z. Gabriel, and R. Swetha: 'Efficient Color Image Segmentation Using Fastmap Algorithm', in Editor (Ed.)(Eds.): 'Book Efficient Color Image Segmentation Using Fastmap Algorithm' (2021, ed.), pp. 1134-41
- [6] O. I. Yurii Khlaponin, Nameer Hashim Qasim, Hanna Krasovska, Kateryna Krasovska: 'Management Risks of Dependence on Key Employees: Identification of Personnel', in Editor (Ed.)^(Eds.): 'Book Management Risks of Dependence on Key Employees: Identification of Personnel' (CPITS, 2021, ed.), pp. 295-308
- [7] S. Saponara, A. Elhanashi, and Q. Zheng: "Recreating Fingerprint Images by Convolutional Neural Network Autoencoder Architecture", *IEEE Access*, 9, 2021, pp. 147888-99
- [8] M. Chouksey, R. K. Jha, and R. Sharma: "A fast technique for image segmentation based on two Meta-heuristic algorithms", *Multimedia Tools and Applications*, 79, (27), 2020, pp. 19075-127
- [9] X. Meng, J. Zheng, X. Xi, Q. Zhang, and Y. Yin: "Finger vein recognition based on zone-based minutia matching", *Neurocomputing*, 423, 2021, pp. 110-23
- [10] P. F. K. Jain, and A. A. Ross: "Handbook of Biometrics", Springer, 2008
- [11] F. Pandey, P. Dash, D. Samanta, and M. Sarma: "ASRA: Automatic singular value decomposition-based robust fingerprint image alignment", *Multimedia Tools and Applications*, 80, (10), 2021, pp. 15647-75
- [12] S. Wu, W. Huang, M. Li, and K. Xu: "A Novel RSSI Fingerprint Positioning Method Based on Virtual AP and Convolutional Neural Network", *IEEE Sensors Journal*, 22, (7), 2022, pp. 6898-909
- [13] I. Kavati, A. Mallikarjuna Reddy, E. Suresh Babu, K. Sudheer Reddy, and R. S. Cheruku: "Design of a fingerprint template protection scheme using elliptical structures", *ICT Express*, 7, (4), 2021, pp. 497-500
- [14] D. M. D. Maltoni, A. K. Jain, and S. Prabhakar: "Handbook of Fingerprint Recognition," Springer, 2003.
- [15] S. Bakheet, A. Al-Hamadi, and R. Youssef: "A Fingerprint-Based Verification Framework Using Harris and SURF Feature Detection Algorithms", Applied Sciences, 12, (4), 2022, pp. 2028
- [16] [Q. N. Hashim, A.-A. A. M. Jawad, and K. Yu: "Analysis of the state and prospects of LTE technology in the introduction of the Internet of Things", Norwegian Journal of Development of the International Science, (84), 2022, pp. 47-51
- [17] X. Yin, S. Wang, M. Shahzad, and J. Hu: "An IoT-Oriented Privacy-Preserving Fingerprint Authentication System", *IEEE Internet of Things Journal*, 9, (14), 2022, pp. 11760-71
- [18] A. M. Jawad, N. H. Qasim, H. M. Jawad, M. J. Abu-Alshaeer, R. Nordin, and S. K. Gharghan: "Near field WPT charging a smart device based on IoT applications", *TTSIIT*, 2022, pp. 12
- [19] M. Ince, S. Lu, S. A. Alfadhli, I. Maulood, and S. S. Alresheedi: "Fingerprint Salt & Samp; Pepper Noisy Image Enhancement with Threshold Method", *IOP Conference Series: Materials Science and Engineering*, 1077, (1), 2021, pp. 012049

- [20] L. Yang, R. Parton, G. Ball, Z. Qiu, A. H. Greenaway, I. Davis, and W. Lu: "An adaptive non-local means filter for denoising live-cell images and improving particle detection", *J Struct Biol*, 172, (3), 2010, pp. 233-43
- [21] R. C. Gonzalez, Richard Eugene Woods, and Steven L. Eddins.: "Digital image processing using MATLAB.", Pearson Education India, 2004
- [22] C. Tsirmpas, A. Rompas, O. Fokou, and D. Koutsouris: "An indoor navigation system for visually impaired and elderly people based on Radio Frequency Identification (RFID)", *Information Sciences*, 320, 2015, pp. 288-305
- [23] K. Santosh: "Editorial: Current Trends in Image Processing and Pattern Recognition," Frontiers in Robotics and AI, 8, 2021
- [24] N. Qasim, and V. Pyliavskyi: "Color temperature line: forward and inverse transformation", Semiconductor physics, quantum electronics and optoelectronics, 23, 2020, pp. 75-80
- [25] S. Saparudin, and G. Sulong: "Segmentation of Fingerprint Image Based on Gradient Magnitude and Coherence", *International Journal* of Electrical and Computer Engineering (IJECE), 5, 2015, pp. 1202-15
- [26] A. K. Bhandari, A. Singh, and I. V. Kumar: "Spatial Context Energy Curve-Based Multilevel 3-D Otsu Algorithm for Image Segmentation", IEEE Transactions on Systems, Man, and Cybernetics: Systems, 51, (5), 2021, pp. 2760-73
- [27] N. Singh, A. K. Bhandari, and I. V. Kumar: "Fusion-based contextually selected 3D Otsu thresholding for image segmentation", *Multimedia Tools and Applications*, 80, (13), 2021, pp. 19399-420
- [28] S. B. a. M. K. Afreen Shaikh: "Otsu based Differential Evolution Method for Image Segmentation", ArXiv, abs/2210.10005, 2022
- [29] K. Nosrati, M. Akbari-Mahdiabad, S. Ayoubi, and A. L. Collins: "An exploratory study on the use of different composite magnetic and colour fingerprints in aeolian sediment provenance fingerprinting", *CATENA*, 200, 2021, pp. 105182
- [30] M. Gavrilescu: 'Shape Variance-Based Feature Extraction for Biometric Fingerprint Analysis', in Editor (Ed.)^(Eds.): 'Book Shape Variance-Based Feature Extraction for Biometric Fingerprint Analysis' (2021, ed.), pp. 515-18
- [31] P. Wang, Z. Wang, D. Lv, C. Zhang, and Y. Wang: "Low illumination colour image enhancement based on Gabor filtering and Retinex theory", *Multimedia Tools and Applications*, 80, (12), 2021, pp. 17705-19
- [32] N. Hashim, A. H. Mohsim, R. M. Rafeeq, and V. Pyliavskyi: "Color correction in image transmission with multimedia path", 2006
- [33] X. Gao, K. Zeng, M. Hu, D. Zhao, and M. Wu: 'Distance Measurement Method based on Two-Dimensional Image Recognition and Inverse Perspective Transformation', in Editor (Ed.)^(Eds.): 'Book Distance Measurement Method based on Two-Dimensional Image Recognition and Inverse Perspective Transformation' (2021, ed.), pp. 604-07
- [34] Y. Hualong, Z. Leihong, and Z. Dawei: "Non-imaging target recognition algorithm based on projection matrix and image Euclidean distance by computational ghost imaging," *Optics & Laser Technology*, 137, 2021, pp. 106779
- [35] C. Xu, J. Wang, W. Yang, and L. Yu: 'Dot Distance for Tiny Object Detection in Aerial Images', in Editor (Ed.)(Eds.): 'Book Dot Distance for Tiny Object Detection in Aerial Images' (2021, ed.), pp. 1192-201